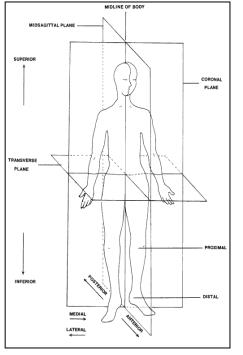
Learning Centre

Frames of Reference



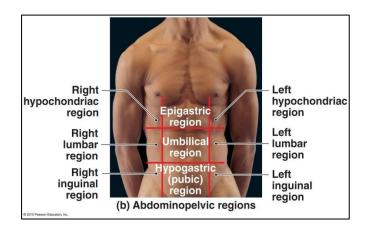


Directional Terms in Human Anatomy:

Anterior	Towards the front
Ventral	Towards the front
Posterior	Towards the back
Dorsal	Towards the back
Deep	Away from the surface
Superficial	On the surface
Proximal	Near the point of attachment or origin
Distal	Far from the point of attachment or origin
Inferior	Below another structure
Superior	Above another structure
Medial	Towards the midline
Lateral	Away from the midline
Supine	Lying on back
Prone	Lying on belly
Contralateral	On the opposite side of the body
Ipsilateral	On the same side of the body
Rostral	Towards the forehead or nose
Caudal	Towards the tail or inferior end
Cephalic	Towards the head or superior end

Abdomen Quadrants:

Right Upper Right Lower Left Upper Left Lower



 Authored b

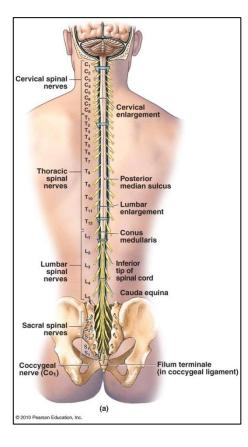
 EY NO SR

 This work is licensed under a Creative Commons Attribution-NonCommercial-ShareAlike 4.0 International License

Authored by Jacqueline Shehadeh

Regional Terms:

- cephalic = head mammary = breast nasal = nose orbital = eye oral = mouthcervical = neck acromial = shoulder sterna = breast bone axillary = armpit vertebral = spinal occipital = base of skull perineal = between anus & genitalia femoral = thighthoracic = chest costal = ribbrachial = arm
- carpal = wrist digital = fingers/toes pubic = genital antebrachial = forearm manus = hand abdomen = abdominal region lumbus = lumbar (loin) region gluteus = buttocks pelvis = pelvic region inguen = groin crus = anterior leg sura = calf tarsus = ankle pes = pedal (foot) region planta = sole of foot



Divisions of Spinal Column:

Cervical	Neck region C1-C8
Thoracic	Chest region T1-T12
Lumbar	Between ribs & hipbone L1-L5
Sacral	S1-S5 fused to form sacrum
Coccygeal	Coccyx (tailbone)

